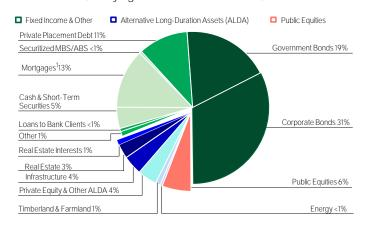


Our Investment Portfolio: High Quality and Diversified

Our investment philosophy employs a bottom-up approach, which combines our strong asset management skills with an in-depth understanding of the characteristics of each investment. We are not limited to fixed income investments but rather hold a diversified blend of assets, including a variety of alternative long-duration asset classes, which provides a distinctive positioning. We use a disciplined approach across all asset classes, and we do not chase yield in the riskier end of the fixed income or alternative asset markets. This philosophy has resulted in a well-diversified, high quality investment portfolio, with excellent credit experience.

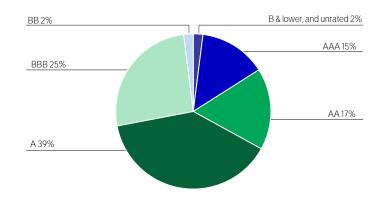
Highly Diversified Asset Mix

C\$417.2 billion, Carrying value as of December 31, 2023



High Quality Debt Securities and Private Placement Debt³

C\$257.8 billion, Carrying value as of December 31, 2023



Fixed Income Assets²

Approximately 81% of the total portfolio.

Alternative Long-Duration Assets

- Diversified by asset class and geography.
- Historically generated enhanced investment portfolio yields without having to pursue riskier fixed income strategies.
- · Equity like returns with significantly lower volatility than public equity.

Public Equities

- · Diversified by industry and geography.
- · Primarily backing participating or pass-through liabilities.

Our invested assets total C\$417.2 billion and include a variety of asset classes that are highly diversified by geography and sector. This diversification has historically produced superior risk-adjusted returns while reducing overall portfolio risk.

- 96% of Debt Securities and Private Placement Debt are Investment Grade.
- 71% are rated A or higher.
- 23% of Below Investment Grade holdings are Asian sovereign holdings; these assets are held to match against liabilities in countries in which we conduct business.

Our debt securities and private placement debt portfolio is of high quality with 71% rated A or higher and below investment grade holdings are limited to 4% of the portfolio. Our private placements benefit from covenants and collateral which typically provide better credit protection and higher potential recoveries.

"Our long term, through-the-cycle, disciplined investment approach has historically allowed us to derive superior long-term risk-adjusted returns by using a diversified, high quality asset mix."

Scott Hartz, Chief Investment Officer

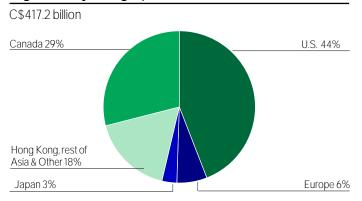
¹ Includes government insured mortgages (C\$7.5B or 14% as at December 31, 2023).

Includes debt securities, private placement debt, mortgages, cash & short-term securities, loans to bank clients, leveraged leases and other.

³ The credit quality carrying values have been adjusted to reflect the credit quality of the underlying issuers referenced in the credit default swaps ("CDS") sold by the Company. At December 31, 2023, the Company had C\$131 million notional outstanding of CDS protection sold.



High Quality Geographical Asset Mix



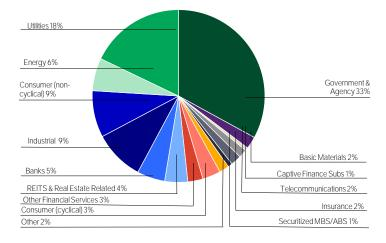
Presented based on location of issuer

- Assets in Greece, Italy, Ireland, Portugal and Spain limited to 0.3% of total invested assets.
- 36% of Asia & Other assets (including Japan) represent sovereign issuers.

We currency match our assets with our liabilities, so most of the Asian holdings are local currency bonds backing local currency liabilities.

Highly Diversified Debt Securities and Private Placement Debt

C\$257.8 billion, representing 62% of Total Invested Assets

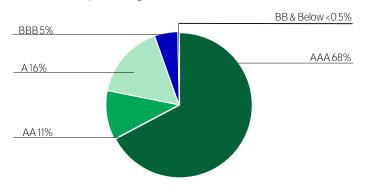


- · Diversified across 13 primary sectors.
- 52% of issuers are outside of the U.S.
- No single position represents more than 1% of invested assets (excluding government holdings).

Our Debt Securities and Private Placement Debt portfolio is highly diversified by industry sector and geography. It includes private placements of C\$45.6 billion, or 18% of our total Debt Securities and Private Placement Debt portfolio, which are a great source of diversification by name, industry and geography.

High Quality Securitized Holdings

C\$2.1 billion, representing ~1% of Total Invested Assets



- 95% rated A or better, with 68% rated AAA.
- 100% of the CMBS holdings rated AAA are in the most senior class.
- ABS holdings highly rated and diversified by sector.

Our Structured Credit portfolio totals C\$2.1 billion, or ~1% of total invested assets. Of this, approximately C\$0.4 billion is commercial mortgage-backed securities (CMBS), less than C\$0.01 billion is residential mortgage-backed securities (RMBS), and C\$1.7 billion is other asset-backed securities (ABS). 99% of the portfolio is rated as investment grade, demonstrating the high quality of these holdings.

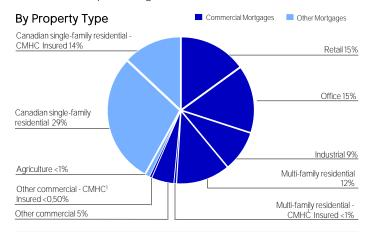
"Our private placement debt portfolio helps further diversify the fixed income portfolio by name and by industry as it provides opportunities not available in the public markets. Private placements also typically contain protective covenants not generally available in the public bond market."

Scott Hartz. Chief Investment Officer

Manulife

High Quality Direct Mortgage Portfolio

C\$52.4 billion, representing 13% of Total Invested Assets



- · Diversified by geography.
- 69% of portfolio is based in Canada, with remainder in the U.S.
- C\$7.5 billion or -14% of total mortgage portfolio is insured, primarily by CMHC¹.

Non-CMHC Insured Commercial Mortgages

Conservatively underwritten with low loan-to-value and high debt-service coverage ratios.

	CANADA⁴	U.S.
Loan-to-Value Ratio (LTV) ²	63%	60%
Debt-Service Coverage Ratio (DSC) ²	1.60x	1.89x
Average Duration (years)	4.08	5.90
Average Loan Size	C\$21.6M	C\$20.1M
Loans in Arrears ³	0.70%	0.99%

We have C\$29.6 billion in commercial mortgages which have been conservatively underwritten and continue to have low loan-to-value and high debt-service-coverage ratios. We are well diversified by property type, and we avoid risky segments of the markets such as construction loans and bridge loans for transitional properties. Currently, less than 1% of loans are in arrears.

Our Canadian multi-family residential mortgage portfolio includes high quality multi-family residential mortgages issued by Manulife Bank of Canada, with 31.6% insured, primarily by CMHC¹.

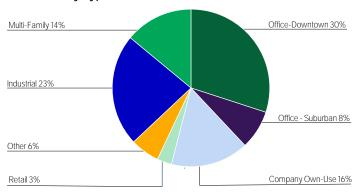
Our agriculture loans are well diversified by business type and geography.

- OMHC is Canada Mortgage and Housing Corporation, Canada's AAA national housing agency, and is the primary provider of mortgage insurance.
- ² LTV and DSC are based on current loan review cash flows.
- ³ Arrears defined as "Three or more missed monthly payments or In Process of Foreclosure" in Canada and "Twoor more missed monthly payments or In Process of Foreclosure" in the U.S.
- ⁴ Excludes CMHC insured loans and Manulife Bank commercial mortgage loans.
- Excludes CIVIFIC Insured loans
 Includes Real Estate Interests.
- ⁶ Excludes assets slated for disposition / development.
- ⁷ Excludes real estate interests.
- 8 Excludes fair value of the land lease for Manulife Tower, Hong Kong which is classified as an operating lease for accounting purposes.

High Quality Commercial Real Estate Holdings⁵

Fair value of C\$16.6 billion, representing 4% of Total Invested Assets on a fair value basis

Fair Value, By Type



- Virtually no leverage.
- Average occupancy rate of 87%
- Average lease term remaining of 4.9 years⁶.
- Diversified by geography: 38% U.S., 32% Canada, 26% Asia and 4% Australia and Other.

Holdings ⁷ (C\$ Millions)	FAIR VALUE	OCCUPANCY RATES	
Toronto	3,035	83.3%	
Los Angeles / San Diego	2,048	75.5%	
Boston	1,556	87.2%	
Ottawa / Montreal	928	90.5%	
Singapore	953	99.5%	
Vancouver	509	92.2%	
Hong Kong ⁸	525	87.7%	
San Francisco	453	75.6%	
Other Asia	418	96.0%	
Chicago	371	75.2%	
Calgary	321	66.5%	
Washington	327	80.1%	
Atlanta	336	98.8%	
Melbourne	262	0.0%	
Other	513	100.0%	
Japan	232	97.6%	
Kitchener / Waterloo	152	86.1%	
New York	100	61.8%	
Edmonton	96 88.5%		
Halifax	39	88.2%	

The fair value of our commercial real estate portfolio is C\$16.6 billion and represents 4% of our total invested assets on a fair value basis. This is a high-quality portfolio, with virtually no leverage and mostly premium urban office towers, concentrated in cities with stable growth and highly diverse economies in North America and Asia. With an average occupancy rate of 87% and average lease term remaining of 4.9 years, we are well positioned to manage through challenging economic conditions.

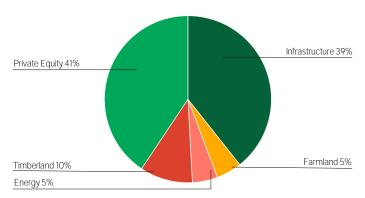
Manulife

Real Estate Holdings by Type and Geography

Fair Value ¹ (C\$M)	U.S.	CANADA	ASIA ²	TOTAL
Office	1,651	2,902	1,730	6,283
Company Own-Use	607	615	1,495	2,717
Industrial	1,744	617	1,431	3,792
Multi-Family	1,733	501	144	2,378
Other	538	390	59	987
Retail	5	330	73	408
Total	6,278	5,355	4,932	16,565

Other Alternative Long-Duration Assets

C\$38.0 billion, representing 9% of Total Invested Assets



- Real assets represent investments in varied sectors of the economy.
- · A good match for long-duration liabilities
- Alternative source of asset supply to long-term Corporate bonds.
- Majority of the assets are managed in-house; we have significant experience in managing and originating these assets.

Our other alternative long-duration assets have a carrying value of C\$38.0 billion representing 9% of our total invested assets.

These alternative long-duration assets have historically generated enhanced yields and diversification relative to traditional fixed income markets. The longer-term nature of these assets is a good match for our long-duration liabilities, and results in superior risk adjusted returns without having to pursue fixed income strategies.

The fair value of our other alternative long-duration assets is C\$38.9 billion and represents 9% of our total invested assets on a fair value basis.

Other Notable Items

- Financials fixed income net exposure³ of C\$20.4 billion is well diversified by geography, sub-sector and name.
- Gross unrealized losses were C\$23.6 billion of our fixed income holdings
 - Gross unrealized losses for debt securities trading at less than 80% of amortized cost for more than 6 months was C\$10.7 billion.
- Limited net exposure to European bank hybrids (C\$18 million)⁴.
- Limited exposure to credit default swaps ("CDS"), with C\$131 million notional outstanding of CDS protection sold.

"We have strong capabilities and experienced investment professionals in each of these alternative long-duration asset (ALDA) classes. We are both an ALDA investor and an ALDA manager which provides us with a deeper understanding of these asset classes."

Scott Hartz, Chief Investment Officer

All figures in accordance with International Financial Reporting Standards "IFRS" carrying value; quoted as at December 31, 2023, unless otherwise noted.

Investor Relations Contact:

Hung Ko 200 Bloor Street East, Toronto ON, Canada M4W 1E5 Tel: (416) 806-9921

Media Relations Contact:

Cheryl Holmes 200 Bloor Street East, Toronto ON, Canada M4W 1E5 Tel: (416) 557-0945

¹ includes Real Estate Interests.

² includes Australia.

³ Excludes par and pass-thru and reflects the cumulative impact of downgrades on reserves.

⁴ Presented based on location of issuer parent.